

Submittal Data

PROJECT:	UNIT TAG:	QUANTITY:
	TYPE OF SERVICE:	
REPRESENTATIVE:	SUBMITTED BY:	DATE:
ENGINEER:	APPROVED BY:	DATE:
CONTRACTOR:	ORDER NO.:	DATE:

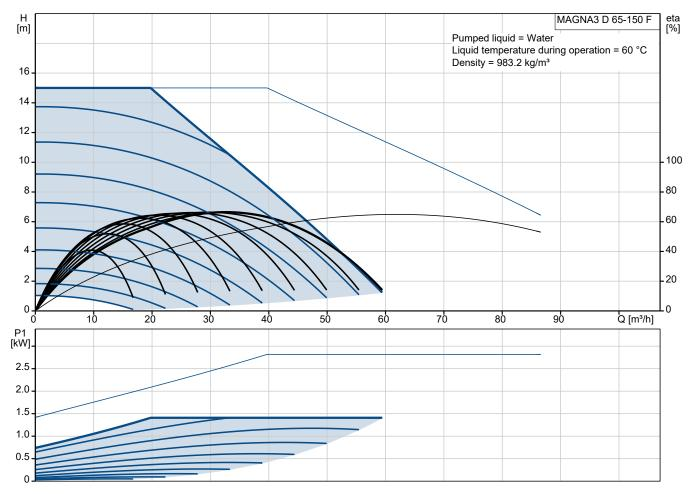


MAGNA3 D 65-150 F

The MAGNA3 D circulator pump means double the performance and reduced downtime due to the three multipump modes: Alternating, backup and cascade operation. The two pumps communicate wirelessly. The MAGNA3 D is ideal for high-performance heating and cooling applications.

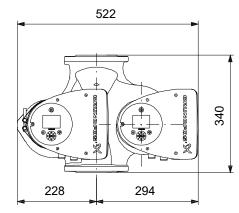
Note! Product picture may differ from actual product

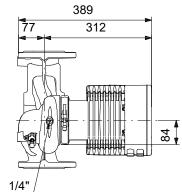
Conditions of Service		Pump Data	Motor Data			
Liquid: Water Temperature: 60 °C		Maximum operating pressure: Liquid temperature range:	10 bar -10 110 °C	P1 max: Mains frequency:	29 1409 W 50 / 60 Hz	
Specific Gravity:	0.985	Maximum ambient temperature:	40 °C	Enclosure class:	X4D	
		Flange standard: Pipe connection: Product number:	DIN DN 65 On request	Insulation class:	F	

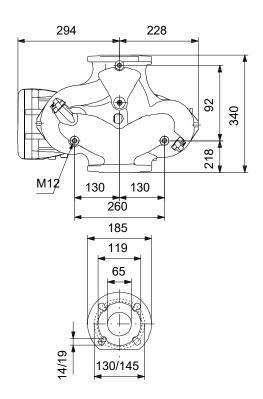




Submittal Data

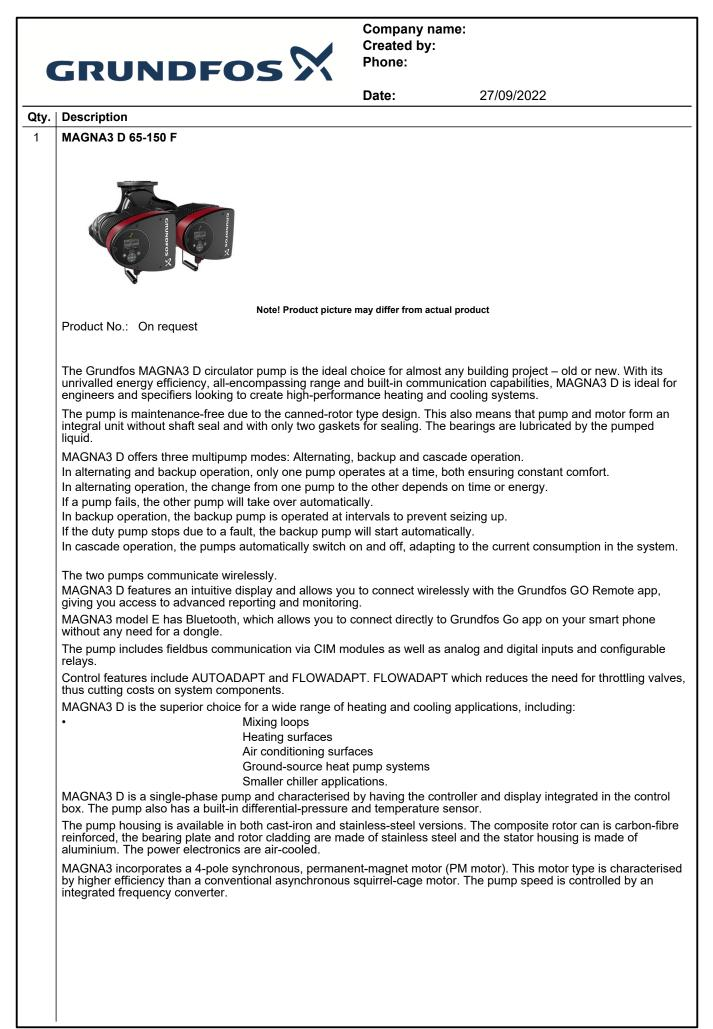


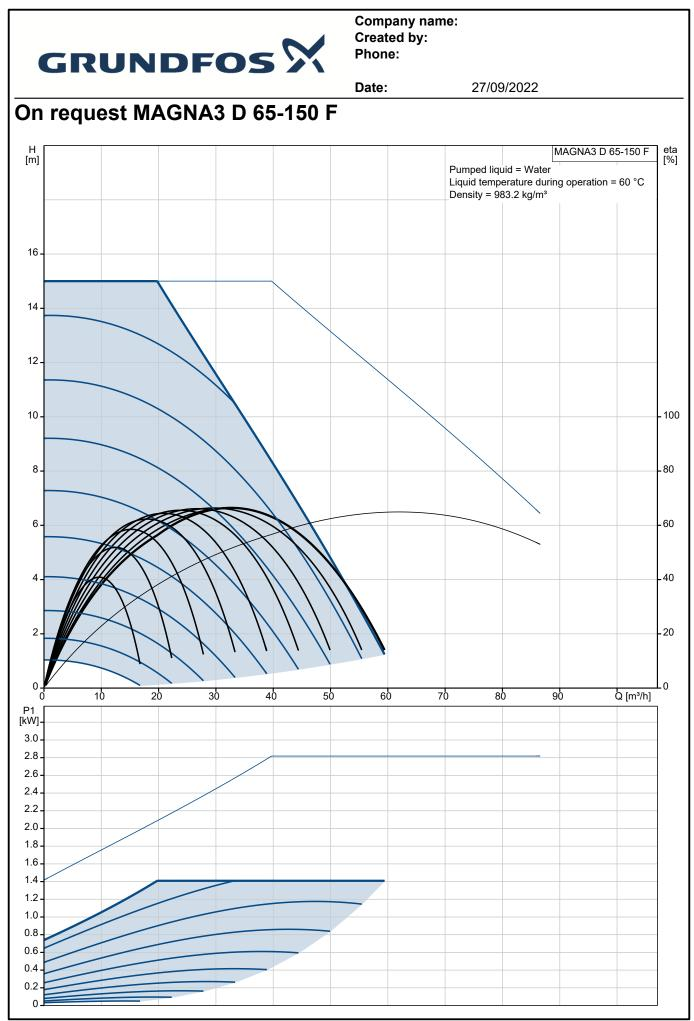




Materials:

Pump housing:	Cast iron
Pump housing:	EN-GJL-250
Pump housing:	ASTM A48-250B
Impeller:	PES 30%GF





Printed from Grundfos Product Centre [2022.41.006]

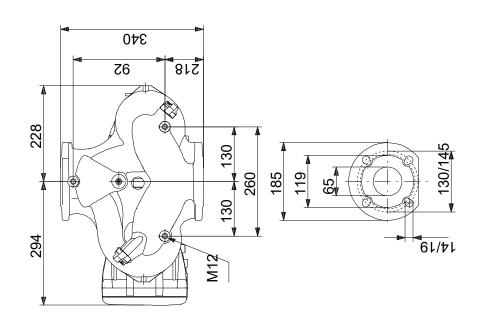


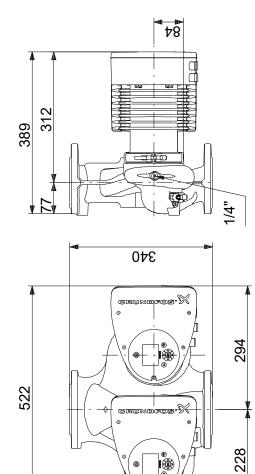
		Date:	27/09/2022	<u> </u>		
Description	Value	H [m]		MAG	GNA3 D 65-150 F	eta [%
General information:	Value	[]	Pumped liqu			1
Product name:	MAGNA3 D 65-150 F		Liquid tempe Density = 98		peration = 60 °C	1
Product No:	On request	16 -	Density			
EAN number:	On request					
Fechnical:	On request	14				
	30.81 m³/h					
Rated flow:		12				
Rated head:	11.31 m					
Head max:	150 dm	10				10
TF class:	110					T '°
Approvals:	CE,VDE,EAC,MOROCCO,UKCA, TSERCM,UkrSEPRO	8-				- 80
Model:	D				\mathbf{i}	60
Materials:		6-	THH			- 60
Pump housing:	Cast iron		ALIN			40
Pump housing:	EN-GJL-250	4-				† ⁴⁰
Pump housing:	ASTM A48-250B					
Impeller:	PES 30%GF	2-	X V V V V V V V V V V V V V V V V V V V			- 20
Installation:	0 00/001		11111			
Range of ambient temperature:	0 40 °C	0 10 20	30 40 50 6	0 70 80	90 Q [m³/h]	- 0
•		P1			. ,	٦
Maximum operating pressure:	10 bar	[kW]				-
Flange standard:	DIN	2.5				
Pipe connection:	DN 65	2				
Pressure rating:	PN 6/10	2.0				-
Port-to-port length:	340 mm	1.5				
Liquid:		1.9				
Pumped liquid:	Water	1.0				-
Liquid temperature range:	-10 110 °C					
Selected liquid temperature:	0° C	0.5				
Density:	983.2 kg/m ³	0				
Electrical data:						
Power input - P1:	29 1409 W	522	* 389 77 312	- 29	4 228	
Mains frequency:	50 / 60 Hz			-		
Rated voltage [V]:	1 x 230 V	Air	J JAN MARINA		-22	1
Maximum current consumption:	0.3 6.3 A					92 340
						138
Enclosure class (IEC 34-5):	X4D			M12		Ň
Insulation class (IEC 85):	F	- 228 294	■ <u>1/4"</u>	P	260	
Others:					185	
Energy (EEI):	0.17				65	
Net weight:	42.3 kg					
Gross weight:	50.1 kg				((Ð))	
Shipping volume:	0.132 m³			14/19	130/145	
Swedish RSK No.:	5732548			14/	4	
Norwegian NRF no.:	9042788					
Country of origin:	DE					
Custom tariff no.:	84137030					
Environmental approvals:	CN ROHS,WEEE	Example of mains-connected m with mains switch, backup fuse a	otor and additional protection			
		~~~~	т			
			┍┍╪┼───╔	-		
		RCD/RCCB				
		¢		<u> </u>		
				<>rmz		
			*545585% •2425	g0 <b>\$</b> <∞8 ≥8 ≤		
			OZ N	≺>⊓m⊐		
			oz	- † ¹		
			~~~~~~~~~~~~~~~~~~~~~~~~~~~~~~~~~~~~~~			



27/09/2022

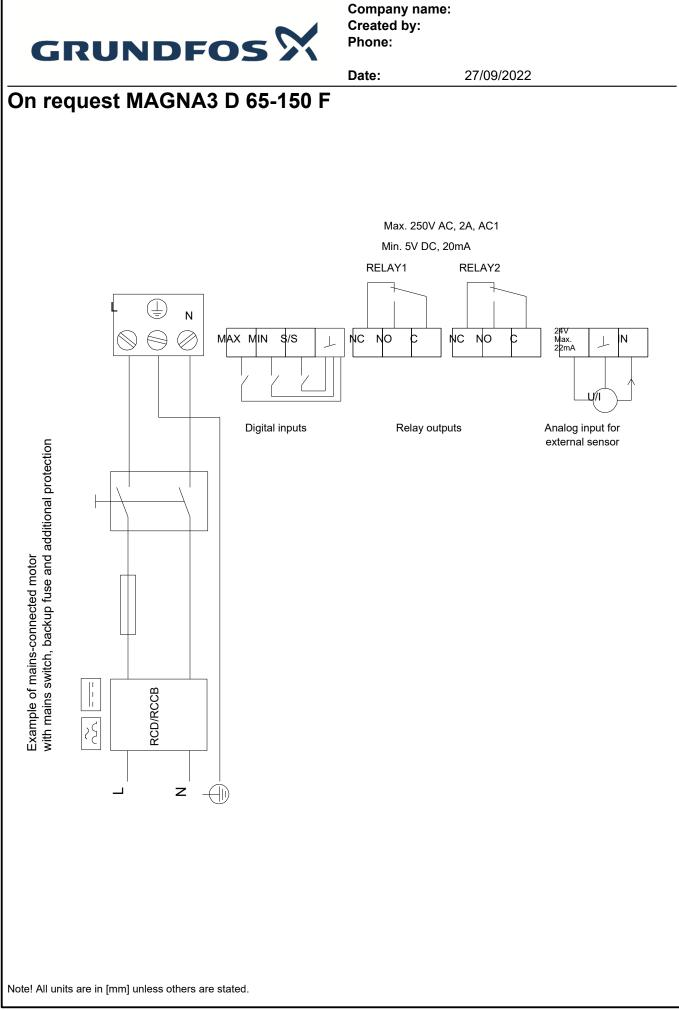
On request MAGNA3 D 65-150 F





Note! All units are in [mm] unless others are stated. Disclaimer: This simplified dimensional drawing does not show all details.

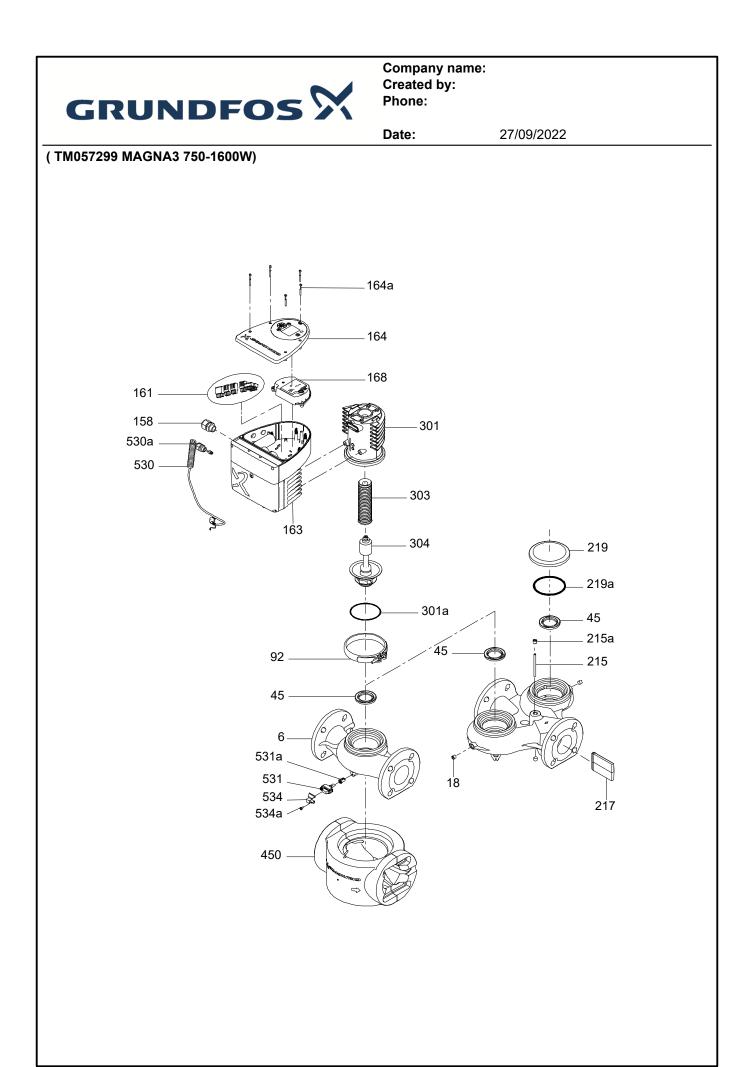
V





Date: 27/09/2022 Order Data: Position | Your pos. | **Product name** Amount | Product No | Total

MAGNA3 D 65-150 F 1 On request Price on request	 				
request		MAGNA3 D 65-150 F	1	On request	Price on
				•	request
	 l		l		





27/09/2022

Spare parts MAGNA3 D 65-150 F, Product No. On request Produced After 1732 (production year and week number)

Pos	Description	Annotation	Classification Data	Part no.	Qty	
	Kit, Connector plugs			98357861	1	рс
161	Plug cpl.					1
159b	Connector plug 4-pole					
159b	Connector plug 3-pole					
159b	Connector plug 3-pole					
	Kit, Cont. box cover front end			99341976	1	рс
164a	Screw DELTA PT					5
164	Cover					1
	Kit, Control box conf. Head I			99335000	1	рс
	Kit,control box non-configured			988595	586	1
163	Control box cpl.					
	Control box					
	Box					
530	Cable					
164	Cover					
501	Displayboard cpl.					
	Displayboard cpl.					
168	Displayboard, SMD					
163	Control box					
531	Sensor					
531a	Sealing cap					
	GSC					1
	Kit, Control box conf. Head II			99335052	1	pc
	Kit,control box non-configured			988595		1
163	Control box cpl.					
	Control box					
	Box					
530	Cable					
164	Cover					
501	Displayboard cpl.					
	Displayboard cpl.					
168	Displayboard, SMD					
163	Control box					
531	Sensor					
531a	Sealing cap					
0014	Kit, Displayboard			99338995	1	рс
163b	Compression spring			555555555		4
164a						5
164	Cover					5 1
501	Displayboard cpl.					1
501						1
168	Displayboard cpl. Displayboard, SMD					
100	Kit, Pump head			98148753	1	n
02				50140/03	1	pc 1
92 301	Clamp cpl.					1 1
301	Pump head					I
201	Stator w/housing cpl.					
301	Stator housing					
303	Rotor can cpl.					
304	Shaft w/impeller cpl.					
	Bearing plate cpl.					
301a	O-ring					
	Kit, Sensor			99313067	1	рс
530	Cable					1



			Date	27/	/09/2022		
	Pos	Description	Annotation	Classification Data	Part no.	Qty.	Unit
-	531	Sensor					1
	531a	Sealing cap					
	534a	Pan head thread forming screw					1
	534	Bracket					1
-		Kit, Sensor			99313072	1	pcs
	530	Cable					10
-	531	Sensor					10
	531a	Sealing cap					
-		Kit, Valve flap			96407256	1	pcs
	215	Guide pin					1
	217	Valve flap					1
-		Spare, Clamp			98148759	1	pcs
	92	Clamp cpl.					1
-		Spare, O-ring			98148761	1	pcs
	301a	O-ring					1
-		Spare, Sealing cap			98613455	1	pcs
	531a	Sealing cap					1
	18	Pipe plug			96547615	2	pcs
	301a	O-ring			92780122	1	pcs
	301a	O-ring			98660099	1	pcs
	531a	Sealing cap			98708139	1	pcs