

Submittal Data

PROJECT:	UNIT TAG:	QUANTITY:	
	TYPE OF SERVICE:		
REPRESENTATIVE:	SUBMITTED BY:	DATE:	
ENGINEER:	APPROVED BY:	DATE:	
CONTRACTOR:	ORDER NO.:	DATE:	

CULINDED X

MAGNA3 D 40-40 F

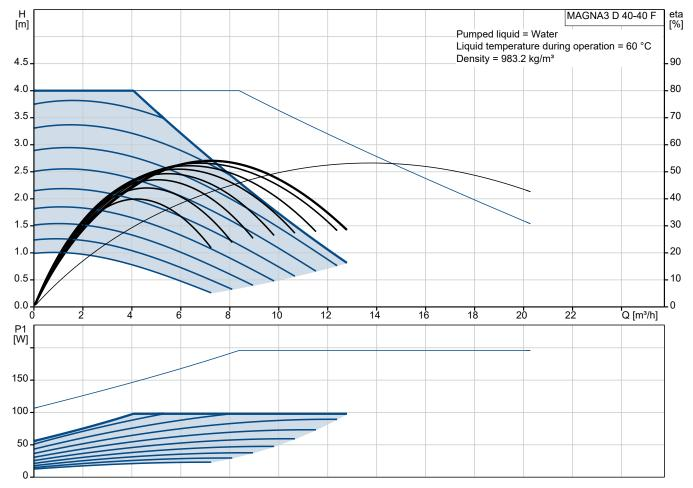
The MAGNA3 D circulator pump means double the performance and reduced downtime due to the three multipump modes: Alternating, backup and cascade operation. The two pumps communicate wirelessly. The MAGNA3 D is ideal for high-performance heating and cooling applications.

Note! Product picture may differ from actual product

Conditions of Service				
Water				
60 °C				
0.985				

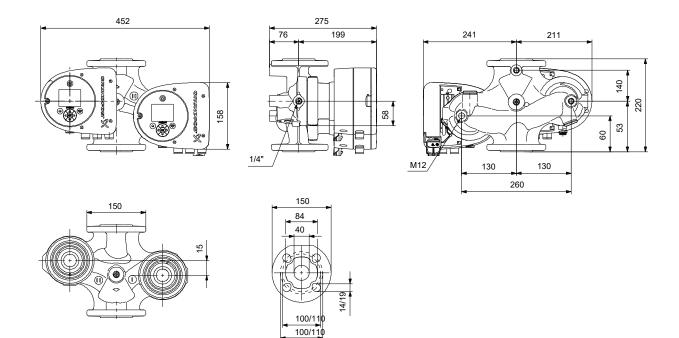
Pump Data					
Maximum operating pressure:	10 bar				
Liquid temperature range:	-10 110 °C				
Maximum ambient temperature:	40 °C				
Flange standard:	DIN				
Pipe connection:	DN 40				
Product number:	On request				

Motor Data					
P1 max:	12 98 W				
Mains frequency:	50 / 60 Hz				
Enclosure class:	X4D				
Insulation class:	F				





Submittal Data



Materials:

Pump housing: Cast iron
Pump housing: EN-GJL-250
Pump housing: ASTM A48-250B
Impeller: PES 30%GF



Date: 27/09/2022

Qty. | Description

1 MAGNA3 D 40-40 F



Note! Product picture may differ from actual product

Product No.: On request

The Grundfos MAGNA3 D circulator pump is the ideal choice for almost any building project – old or new. With its unrivalled energy efficiency, all-encompassing range and built-in communication capabilities, MAGNA3 D is ideal for engineers and specifiers looking to create high-performance heating and cooling systems.

The pump is maintenance-free due to the canned-rotor type design. This also means that pump and motor form an integral unit without shaft seal and with only two gaskets for sealing. The bearings are lubricated by the pumped liquid.

MAGNA3 D offers three multipump modes: Alternating, backup and cascade operation.

In alternating and backup operation, only one pump operates at a time, both ensuring constant comfort.

In alternating operation, the change from one pump to the other depends on time or energy.

If a pump fails, the other pump will take over automatically.

In backup operation, the backup pump is operated at intervals to prevent seizing up.

If the duty pump stops due to a fault, the backup pump will start automatically.

In cascade operation, the pumps automatically switch on and off, adapting to the current consumption in the system.

The two pumps communicate wirelessly.

MAGNA3 D features an intuitive display and allows you to connect wirelessly with the Grundfos GO Remote app, giving you access to advanced reporting and monitoring.

MAGNA3 model E has Bluetooth, which allows you to connect directly to Grundfos Go app on your smart phone without any need for a dongle.

The pump includes fieldbus communication via CIM modules as well as analog and digital inputs and configurable relays.

Control features include AUTOADAPT and FLOWADAPT. FLOWADAPT which reduces the need for throttling valves, thus cutting costs on system components.

MAGNA3 D is the superior choice for a wide range of heating and cooling applications, including:

Mixing loops

Heating surfaces

Air conditioning surfaces

Ground-source heat pump systems

Smaller chiller applications.

MAGNA3 D is a single-phase pump and characterised by having the controller and display integrated in the control box. The pump also has a built-in differential-pressure and temperature sensor.

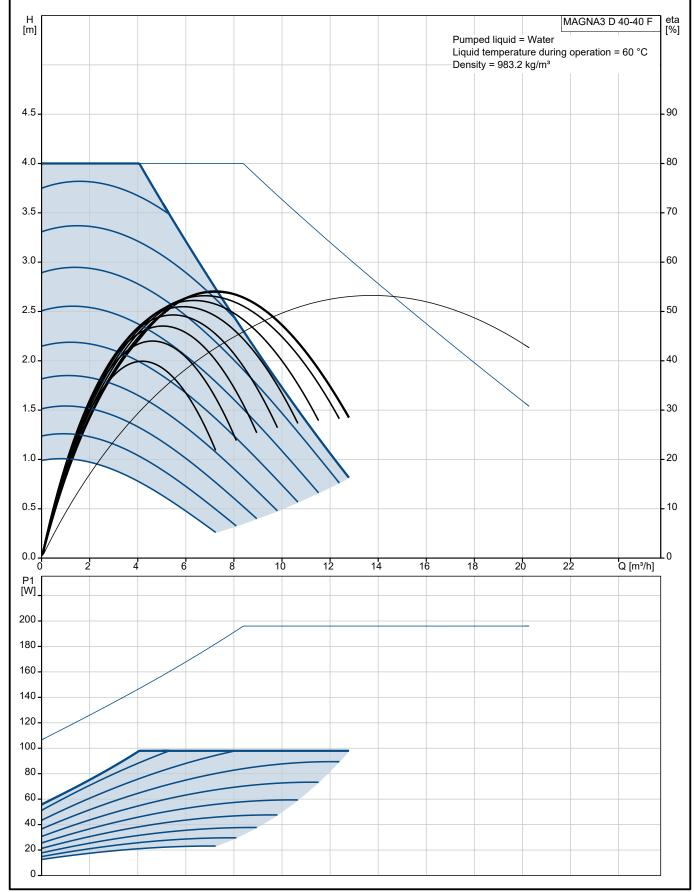
The pump housing is available in both cast-iron and stainless-steel versions. The composite rotor can is carbon-fibre reinforced, the bearing plate and rotor cladding are made of stainless steel and the stator housing is made of aluminium. The power electronics are air-cooled.

MAGNA3 incorporates a 4-pole synchronous, permanent-magnet motor (PM motor). This motor type is characterised by higher efficiency than a conventional asynchronous squirrel-cage motor. The pump speed is controlled by an integrated frequency converter.



Date: 27/09/2022

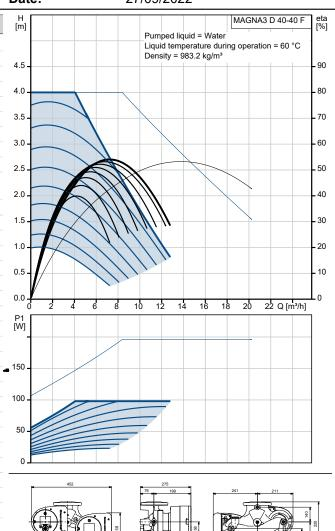
On request MAGNA3 D 40-40 F

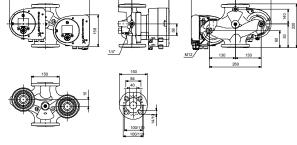


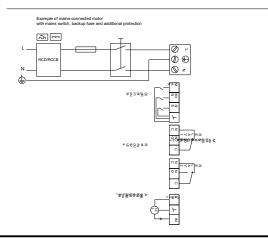


Date: 27/09/2022

Description	Value
Description General information:	value
Product name:	MAGNA3 D 40-40 F
Product No:	On request
EAN number:	On request
Technical:	- Cirroquest
Rated flow:	6.78 m³/h
Rated head:	2.908 m
Head max:	40 dm
TF class:	110
Approvals:	CE,VDE,EAC,MOROCCO,UKCA, TSERCM,UkrSEPRO
Model:	E
Materials:	
Pump housing:	Cast iron
Pump housing:	EN-GJL-250
Pump housing:	ASTM A48-250B
Impeller:	PES 30%GF
Installation:	
Range of ambient temperature:	0 40 °C
Maximum operating pressure:	10 bar
Flange standard:	DIN
Pipe connection:	DN 40
Pressure rating:	PN 6/10
Port-to-port length:	220 mm
Liquid:	
Pumped liquid:	Water
Liquid temperature range:	-10 110 °C
Selected liquid temperature:	60 °C
Density:	983.2 kg/m³
Electrical data:	
Power input - P1:	12 98 W
Mains frequency:	50 / 60 Hz
Rated voltage [V]:	1 x 230 V
Maximum current consumption:	0.11 0.87 A
Enclosure class (IEC 34-5):	X4D
Insulation class (IEC 85):	F
Others:	
Energy (EEI):	0.19
Net weight:	19.5 kg
Gross weight:	21.2 kg
Shipping volume:	0.055 m³
Norwegian NRF no.:	9042351
Country of origin:	DE
Custom tariff no.:	84137030
Environmental approvals:	CN ROHS,WEEE



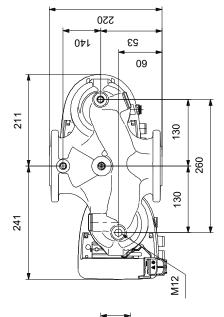


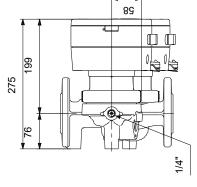


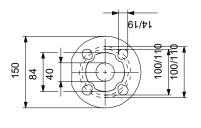


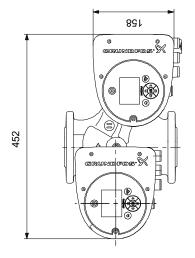
27/09/2022 Date:

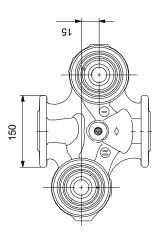
On request MAGNA3 D 40-40 F









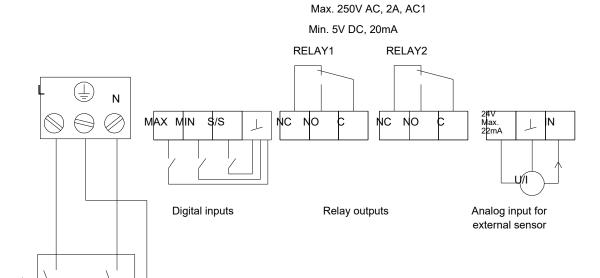


Note! All units are in [mm] unless others are stated. Disclaimer: This simplified dimensional drawing does not show all details.



Date: 27/09/2022

On request MAGNA3 D 40-40 F



Example of mains-connected motor with mains switch, backup fuse and additional protection

75

Note! All units are in [mm] unless others are stated.

RCD/RCCB

Z



Date: 27/09/2022

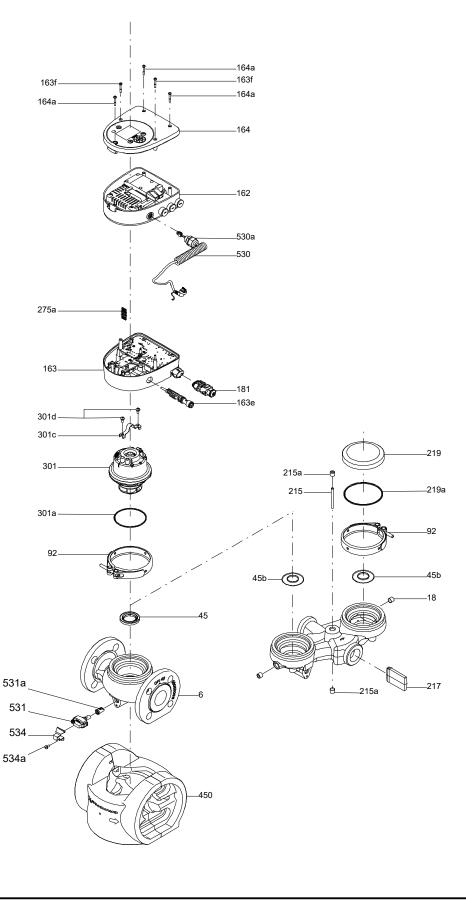
Order Data:

Desition.	Order Data:							
Position	Your pos.	Product name	Amount		Total			
		MAGNA3 D 40-40 F	1	On request	Price on request			
	n effere Dure de cete Occupt	70000 44 0001		l	l			



Date: 27/09/2022

(TM058038 Magna3 small)





Date: 27/09/2022

Spare parts MAGNA3 D 40-40 F, Product No. On request Produced After 1732 (production year and week number)

Pos	Description Kit Central box conf. Hood I	Annotation	Classification Data	Part no. 99331685	Qty	
-	Kit, Control box conf. Head I				1	pcs
-	Kit,control box non-configured			981487	/26	1
-	Control box cpl.					
-	Bottom					
163	Box					
-	Box					
162	Box					
164	Cover cpl.					
530	Cable					
- 531	Sensor					
531a	Sealing cap					
	Conf.					1
-	Kit, Control box conf. Head II			99332279	1	pcs
-	Kit,control box non-configured			981487	726	1
-	Control box cpl.					
-	Bottom					
163	Box					
-	Box					
162	Box					
164	Cover cpl.					
530	Cable					
- 531	Sensor					
531a	Sealing cap					
	Conf.					1
-	Kit, Cover			99032834	1	pcs
159a	Cable w/plug					1
164a	Screw DELTA PT					3
164a	Screw DELTA PT					2
164	Cover cpl.					1
-	Kit, Pump head			98357753	1	pcs
92	Clamp cpl.					1
- 301	Pump head					1
-	Stator w/housing cpl.					
301	Stator housing					
303	Rotor can cpl.					
- 304	Shaft w/impeller cpl.					
-	Bearing plate cpl.					
301a	O-ring					
-	Kit, Sensor			99313067	1	pcs
530	Cable					1
- 531	Sensor					1
531a	Sealing cap					
534a	Pan head thread forming screw					1
534	Bracket					1
-	Kit, Sensor			99313072	1	pcs
530	Cable					10
- 531	Sensor					10
531a	Sealing cap					
-	Kit, Valve flap			96407254	1	pcs
215	Guide pin					1
217	Valve flap					1
-	Spare, Clamp			98148760	1	pcs
92	Clamp cpl.				•	1



Date: 27/09/2022

Pos	Description	Annotation	Classification Data	Part no.	Qty.	Unit
-	Spare, O-ring			98357755	1	pcs
301a	O-ring				1	
-	Spare, Plug			98284561	1	pcs
181	Plug				1	
-	Spare, Sealing cap			98613455	1	pcs
531a	Sealing cap				1	
18	Pipe plug			96547615	2	pcs
92	Clamp cpl.			98700283	2	pcs
301a	O-ring			92780125	1	pcs
531a	Sealing cap			98708139	1	pcs