

Submittal Data

PROJECT:	UNIT TAG:	QUANTITY:
	TYPE OF SERVICE:	
REPRESENTATIVE:	SUBMITTED BY:	DATE:
ENGINEER:	APPROVED BY:	DATE:
CONTRACTOR:	ORDER NO.:	DATE:



MAGNA1 32-120 F

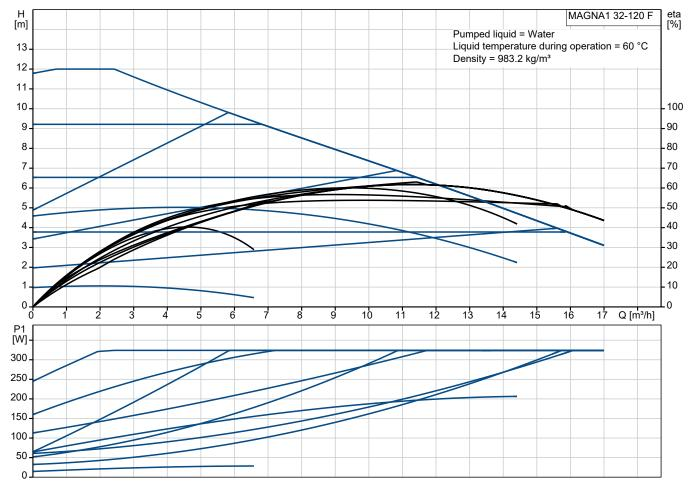
The Grundfos MAGNA1 circulator pump is ideal for basic performance needs in heating and cooling applications. The pump offers basic system control and monitoring and can communicate via a fault relay and digital start/stop.

Note! Product picture may differ from actual product

Conditions of Service		
Liquid:	Water	
Temperature:	60 °C	
Specific Gravity:	0.985	

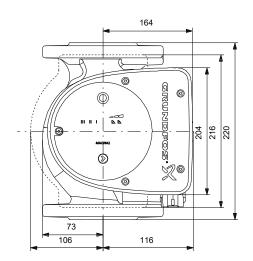
Pump Data	
Maximum operating pressure:	10 bar
Liquid temperature range:	-10 110 °C
Maximum ambient temperature:	40 °C
Flange standard:	DIN
Pipe connection:	DN 32
Product number:	On request

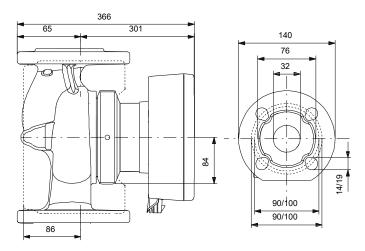
Motor	Data
P1 max:	14.89 329 W
Mains frequency:	50 / 60 Hz
Enclosure class:	X4D
Insulation class:	F





Submittal Data





Materials:

Pump housing: Cast iron
Pump housing: EN-GJL-250
Pump housing: ASTM A48-250B
Impeller: PES 30%GF



Date: 24/09/2022

Qty. | Description

1 MAGNA1 32-120 F



Note! Product picture may differ from actual product

Product No.: On request

The Grundfos MAGNA1 circulator pump is the simple option for a job well done.

With its high energy efficiency the product lives up to the EuP 2015 regulations ensuring substantial savings on electricity, and with its intuitive, user-friendly interface and maintenance-free design, MAGNA1 is the ideal circulator pump for basic performance needs in applications where basic system control and monitoring are desired.

With this range of circulator pumps, everything from setup to basic control and monitoring are made easy. The pump is maintenance-free due to the canned-rotor type design.

MAGNA1 offers the possibility of monitoring the pump via the fault relay output. The digital start/stop input remotely controls the pump.

The pump communicates wirelessly with the Grundfos GO Remote app.

MAGNA1 can work as main pump in both heating and cooling applications, including:

- Mixing loops
- Heating surfaces
- · Air-conditioning surfaces
- · Ground-source heat pump systems
- · Smaller chiller applications.

MAGNA1 is a single-phase pump and characterised by having the controller and operating panel integrated in the control box.

The pump housing is available in both cast-iron and stainless-steel versions.

The composite rotor can is carbon-fibre reinforced, the bearing plate and rotor cladding are made of stainless steel and the stator housing is made of aluminium.

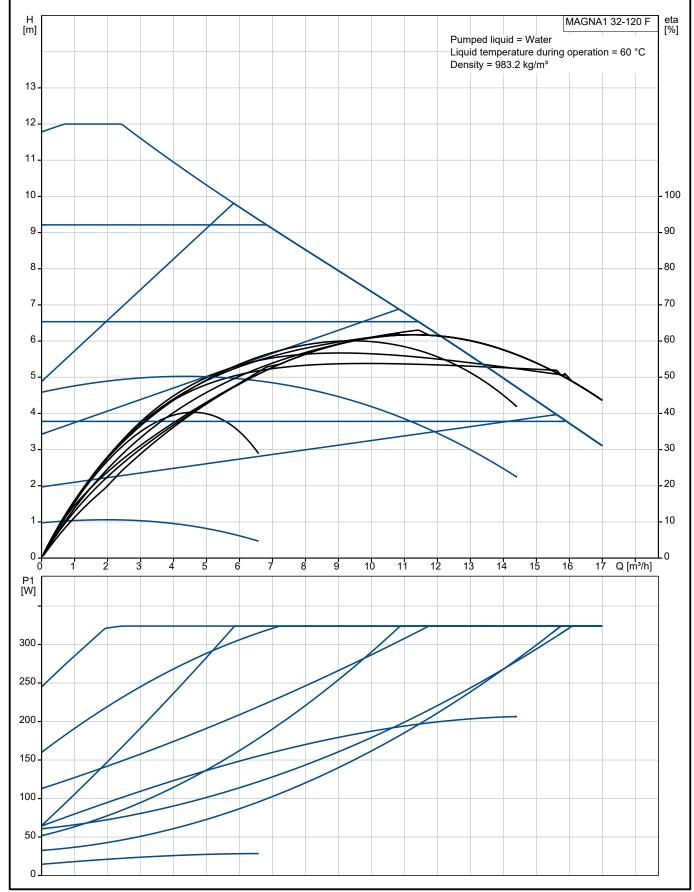
The power electronics are air-cooled.

The pump incorporates a 4-pole synchronous, permanent-magnet motor (PM motor). This motor type is characterised by higher efficiency than a conventional asynchronous squirrel-cage motor. The pump speed is controlled by an integrated frequency converter.



Date: 24/09/2022

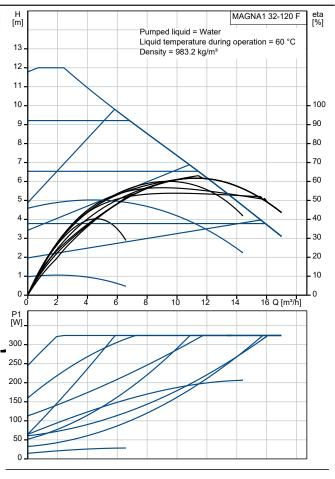
On request MAGNA1 32-120 F

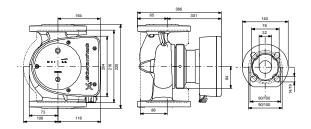


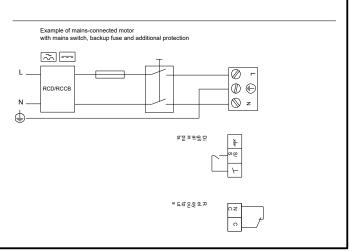


Date: 24/09/2022

Description	Value
General information:	
Product name:	MAGNA1 32-120 F
Product No:	On request
EAN number:	On request
Technical:	·
Head max:	120 dm
TF class:	110
Approvals:	CE,VDE,EAC,MOROCCO,UKCA, TSERCM,UkrSEPRO
Model:	С
Materials:	
Pump housing:	Cast iron
Pump housing:	EN-GJL-250
Pump housing:	ASTM A48-250B
Impeller:	PES 30%GF
Installation:	
Range of ambient temperature:	0 40 °C
Maximum operating pressure:	10 bar
Flange standard:	DIN
Pipe connection:	DN 32
Pressure rating:	PN 6/10
Port-to-port length:	220 mm
Liquid:	
Pumped liquid:	Water
Liquid temperature range:	-10 110 °C
Selected liquid temperature:	60 °C
Density:	983.2 kg/m³
Electrical data:	
Power input - P1:	14.89 329 W
Mains frequency:	50 / 60 Hz
Rated voltage [V]:	1 x 230 V
Maximum current consumption:	0.17 1.48 A
Enclosure class (IEC 34-5):	X4D
Insulation class (IEC 85):	F
Others:	
Energy (EEI):	0.20
Environmental approvals:	CN ROHS,WEEE
Net weight:	15.2 kg
Gross weight:	17.1 kg
Shipping volume:	0.039 m³
Finnish LVI No.:	4615187
Country of origin:	DE
Custom tariff no.:	84137030



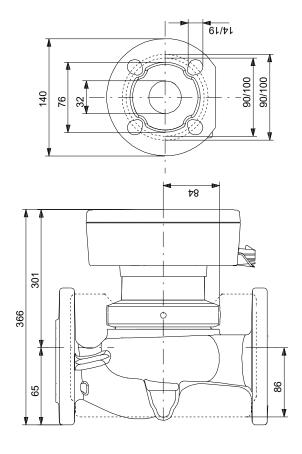


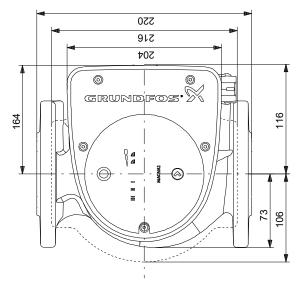




24/09/2022 Date:

On request MAGNA1 32-120 F



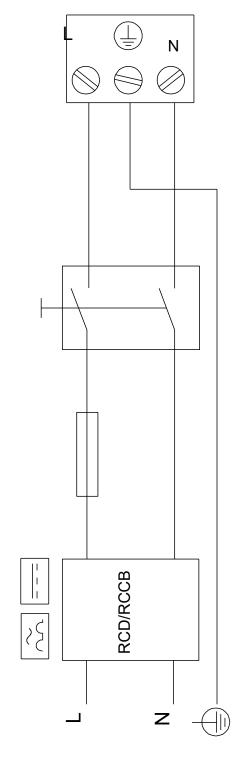


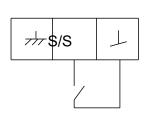
Note! All units are in [mm] unless others are stated. Disclaimer: This simplified dimensional drawing does not show all details.



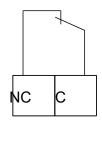
Date: 24/09/2022

On request MAGNA1 32-120 F





Digital inputs



Relay outputs

Note! All units are in [mm] unless others are stated.

Example of mains-connected motor with mains switch, backup fuse and additional protection



Date: 24/09/2022

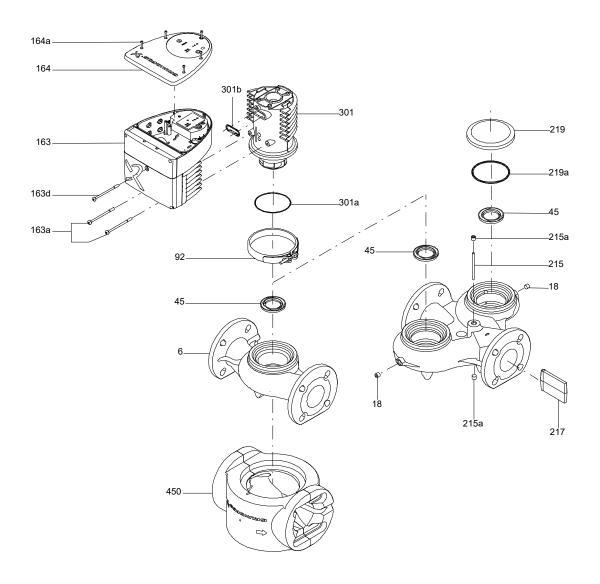
Order Data:

Position	Vour noc	Order Data		Product No	
Position	Your pos.	Product name	Amount		Total
		MAGNA1 32-120 F	1	On request	Price on request
			ı	1	l



Date: 24/09/2022

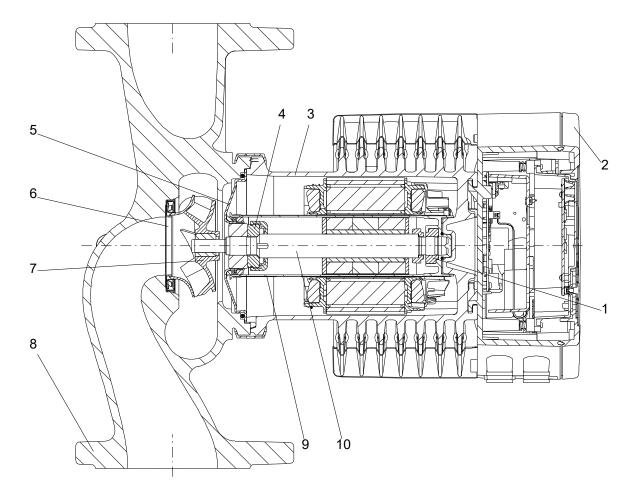
(TM054005 for Magna1 750-1600W)





Date: 24/09/2022

(TM069997 Magna1 ME/LA model C)





Date: 24/09/2022

Spare parts MAGNA1 32-120 F, Product No. On request Produced After 1731 (production year and week number)

Pos	Description	Annotation	Classification Data	Part no.	Qt	y. I	Unit
-	Kit, Control box configured			99426869	1	r	pcs
-	Kit,control box non-configured			992804	145	1	
-	Control box cpl.						
-	Control box						
159c	Pan washer head screw						
164a	Screw DELTA PT						
164	Cover						
163	Control box						
163d	Pan head screw						
163a	Pan head screw						
301b	Protector						
	Conf.					1	
-	Kit, Cover			98148728	1		pcs
164a	Screw DELTA PT					5	
164	Cover					1	
-	Kit, Pump head			98148737	1	r	pcs
92	Clamp cpl.					1	
- 301	Pump head					1	
-	Stator w/housing cpl.						
301	Stator housing						
303	Rotor can cpl.						
- 304	Shaft w/impeller cpl.						
-	Bearing plate cpl.						
301a	O-ring						
-	Spare, Clamp			98148759	1		pcs
92	Clamp cpl.					1	
-	Spare, O-ring			98148761	1		pcs
301a	O-ring					1	
450	Insulation			98159366	1	ľ	pcs